MICRO (MACRO) VICKERS HARDNESS TESTER

SwissVick SERIES



SV10
AUTOMATIC HARDNESS TESTER



INTRODUCTION

The SwissVick SV10 series advances traditional hardness testing by reducing the impact of user intervention on test results. It utilizes cutting-edge force sensor technology with an electronically controlled load cell in a closed-loop system, providing force feedback to ensure unparalleled accuracy, reliability, and consistency across all testing forces.

The system's software, featuring integrated Go-No Go judgement process control, facilitates file storage, test program configuration, limit setting, conversion to different hardness scales, system setup, and testing for both convex and concave samples. These features collectively enhance the repeatability and reproducibility of the test results.

TURRET

The SwissVick SV10 has a 6 position turret for indenters and objective lenses and offers the option of an analog or digital eyepiece, depending on your requirements, with the possibility of installing either one of them at will.

Additionally, an HD camera can be added for on-screen measurements, working in conjunction with the optional EYEdentify $^{\text{TM}}$ software system. This camera is securely housed within the head cover to avoid accidental misalignment and protect it from dust.

To prevent any accidental collisions between the workpiece and the indenter or objective lenses by moving the Z-axis to far up, the turret features $\,\alpha$ - collision protection system.



"FUNCTIONALITY THAT DELIVERS"

KEY FEATURES

The system features a 6-position collision-protected turret, accommodating maximum 2 indenter positions and 4 long working distance (LWD) objective positions.

It offers the choice between an analog or electronic digital eyepiece, allowing simultaneous viewing through both the eyepiece and the camera.

The interface is a full-color 6.5" industrial touchscreen equipped with software for intuitive operation.

The system is powered by a robust embedded electronic system, and it can be optionally equipped with a Integrated 5-megapixel Full HD camera system supporting the

EYEdentify[™] automatic measurement software system, providing advanced indent evaluation and machine automation capabilities.

The 6-position turret is a built-in feature on all 300 models, designed to hold indenters for Vickers, Knoop, and Brinell tests (with 1mm and 2.5mm balls). The turret's precise motorized mechanics enable quick and quiet positioning, with automated transitions between the indenter and objective integrated into the test process.

The turret offers up to 6 slots, accommodating up to 2 indenters and 4 objectives, giving you flexibility in selecting magnification levels suitable for your application.

SwissVick EXPLORE THE 5V10 SURFACE WITH EYEdentify™ STAGE The SwissVick SV10 features an adjustable manual stage capable of handling loads up to 60kg, making it ideal for fast and efficient single tests. For added flexibility, the system can be enhanced with various anvils and test tables.

TOUCH SCREEN PANEL

The 6.5" full-color HD touchscreen delivers intuitive control of the machine and its functions. Its angled design ensures the display is easy to view, whether you're sitting or standing, making it convenient to operate. The software offers intuitive multi-function keys for testing, setup, storing, and uploading test programs, as well as for statistical control and more, making the operation of the tester as simple as possible.

Data export, whether single or batch readings, can be done with a single press of a button or automatically after each measurement. The data can be stored on a USB drive ortransferred via cable to a PC for import for further analysis in Excel.

Additional advanced features include extended statistical analysis, shape correction for convex, concave, or spherical specimens, and hardness conversion to Rockwell, Brinell, or Tensile strength according to ASTM E140 and ISO 18625, using various material tables.



"QUALITY THAT LASTS,
IN EVERY DETAIL"

Tester model	SV10 A (2)	SV10 B (2)	SV10 C (2)	SV10 D (2)
Load system				
Test load range	10gf - 1kgf	10gf - 2kgf	10gf - 10kgf	10gf - 62.5kgf
Load steps	10	11	16	25
Loads in gf	10, 15, 20, 25, 50, 100, 200, 300, 500, 1000	10, 15, 20, 25, 50, 100, 200, 300, 500, 1000, 2000	10, 15, 20, 25, 50, 100, 200, 300, 500, 1000, 2000, 2500, 3000, 4000, 5000, 10000	10, 15, 20, 25, 50, 100, 200, 300, 500, 1000, 2000, 2500, 3000, 4000, 5000, 10000, 15625, 20000, 25000 30000, 31250, 40000, 50000, 60000, 62500
Optional loads within range		On re	equest	
Load application system	Electronic Load	Electronic Load Cell Closed Loop		Nulti Load Cell d Loop
Load operation sequence	Fu	ully automatic - Approach Lo	oad Dwell Unload (Object	ive)
Load application speed	60μm/sec (0	Compliant standards: JIS B 77	25, ISO 6507-2, ASTM E92: 15	i to 70μm/sec)
Load dwell time		1-999 seconds		
Parameters & settings				
Scales	HV / HK / HB compliant to ISO / ASTM / JIS			
Optional scales	Kic (JIS R1607 / IF Method)			
Conversion to other methods	4 simultaneous conversions compliant to ISO & ASTM			
Cylindrical and spherical	Offset available			
Turret & Optical system				
Turret mechanics	6 position, Motorized, Man	ual & Automatic		
Security	Anti crash Collision detection system			
Indenters vs Objectives (2)	(A model) 1 indenter, 4 objectives (A2 model) 2 indenters, 4 objectives Vickers (HV) Knoop Brinell 1mm / 2,5mm ball			
Indenters	Vickers (HV) Knoop Brine	Vickers (HV) Knoop Brinell 1mm / 2,5mm ball		
Optical system	Similtanious Dual Channel system Eyepiece – Camera			
Objectives (6)	2,5X - 5X - 10X - 20X - 50X	2,5X - 5X - 10X - 20X - 50X - 100X		
Light source	High Power long life LED	adjustable		
Electronic eyepiece	15x maginification (Option	al 10X magnification)		
Optional camera system	5mpx High Definition Dig	jital Camera System		
Z-axis & stage				
Z-Axis	Trapezoid Spindle, hand w	Trapezoid Spindle, hand wheel driven, for precision height adjustment		
Maximum speciment height	120mm(from X-Y stage top)			
Depth from center (throat)	170mm (from spindle middle)			
Manual X-Y stage	100x100mm, precision polished, displacement 25x25mm Ananlogue Micrometer heads included			

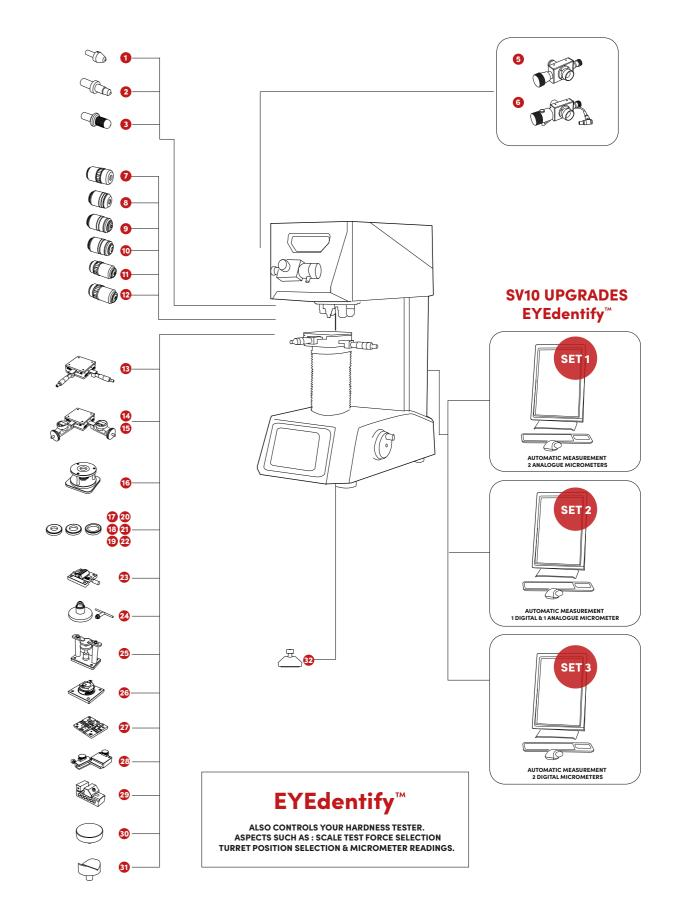
Electronics system		
Screen	Full color capacitive industrial quality touch screen	
Display information	Scale, test load setting, D1 & D2, test result (hardness value), Go-No go settings (limits), results list, output channel (USB - printer), load progress indicator, turret postion, start/stop button	
Touch functions	Test parameter settings such as scale, test load, objective, dwelltime, light source intensity, results list selection, limit settings, conversion scales, turret control, USB control, export of data, etc.	
Storage	Via USB connector to USB stick or computer (hard disk)	
Connectivity	USB output on front & back panel / RS-232 output on back panel	
Go No Go	Limit setting / No Go values in red colour	
Self diagnosis	Motors, switches, power supplies	
Machine settings	Password control settings system	
Calibration	Password control settings system	
Compliance		
Measuring system & operation	Comform to ASTM E-92 ISO 6507-2 JIS B-7725 JIS B-7734,	
Certification	Factory certificate or ISO 17025 accredited ILAC-MRA certificate	
Electronic system	Meeting global safety and CE standards	
General data		
Electric connectivity	Single phase AC100 ~ 240V 50/60Hz	
Dimensions	W283 x D480 x H620mm	
Weight (net)	45kg	

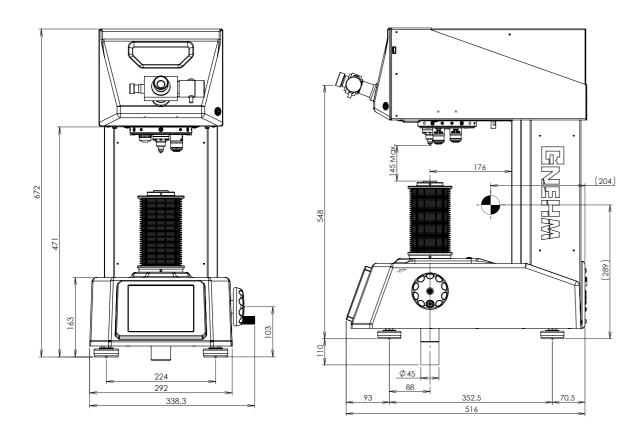
SV10 Upgrades	AV-PACK 1 OPTION	AV-PACK 2 OPTION	AV-PACK 3 OPTION			
Software system	EYEdentify™ Hardness Indent Vision & Measuring Software System					
XY-Stage	Manual, 2 analogue micrometers	Manual, 1 digital, 1 analogue micrometer	Manual, 2 digital micrometers			
Fits on models	All SV10 models					
Other hardware included	(Analogue Micrometer Heads)	1 pcs Digital wire connected X-Y stage micrometer head, 25mm travel	2 pcs Digital wire connected X-Y stage micrometer heads, 25mm travel			
Camera mount	Integrated camera inside the tester Invisible from outside Optional with Eyepeiece					
Camera type included	5mpx High Definition CCD camera					
Software function		Auto Measurement & Indent Scanning				
	Hardness value display, Conversion values, Scale setting, Test load setting, Dwell setting, Start-Stop, Turret position control, Go-No Go settings, test load aplication, manual pattern testing, manual CHD testing, user level management, Calibration & Machine settings management. MM, AM, CHD, NHD, SHD, GM, KiC, PW function included					
	Automatic brightness contol					
	Includes MS Windows PC controller					

 $m{7}$

SV10	SV10 STANDARD ACCESSORIES		
1	100.SV1020.ACC	IND-V3FC Vickers diamond Indenter, 3mm	
		HTB-400HV1.400 Test block +/- 400HV	
8		100.OL.FS4 Objective lens 5X, 10X, 20X, 50X installed	
32		LVDLDMP4 4 Level Dampers	
		PWCBL1 Powercable EU / Powercable US	
		ACCBOX1 Accesories packing Box	
		INSMANENG English Instruction Manual, USB stick	
		900.PB.30 Standard packing box for air/seafreight	

SV10	SV10 OPTIONAL ACCESSORIES				
1	IND-V3IA	Vickers indenter Ø3mm - ISO/ASTM certified			
2	IND-K3IA	Knoop indenter Ø3mm - ISO/ASTM certified			
3	IND-B31IA	Brinell 1mm ball indenter Ø3mm – ISO/ASTM certied			
4	IND-B325IA	Brinell 2,5 mm ball indenter Ø3mm – ISO/ASTM certified			
5	EPA15X	Analogue Eyepiece 15X			
6	EPD15X	Electronic Digital Eyepiece 15X			
7	FINOBJ2.5X	Objective lens 2,5X			
8	FINOBJ5X	Objective lens 5X			
0	FINOBJ10X	Objective lens 10X			
9	FINOBJ20X	Objective lens 20X			
1	FINOBJ50X	Objective lens 50X			
12	FINOBJ100X	Objective lens 100X			
(3)	XYSTAGE150	Manual X-Y stage 150 x150mm, travel 50x50mm			
14	DMHEAD25	Digital micrometer head for X-Y stage 25mm			
15	DMHEAD50	Digital micrometer head for X-Y stage 50mm			
16	SAHO1	Sample holder for 1 embedded sample, 50mm			
1	SAHOR25	Reduction sample holder 25mm			
18	SAHOR30	Reduction sample holder 32mm			
9	SAHOR40	Reduction sample holder 40mm			
20	SAHOR100	Reduction sampleholder 1"			
2	SAHOR114	Reduction sample holder 11/4"			
22	SAHOR150	Reduction sample holder 1,5"			
23	SELCENTV1	Small universal vice self centering			
24	ACHK1	Axle chuck dia. 0.4mm to 5mm			
25	UCLAMP1	Universal Clamp & Leveling Device			
26	THINCLAMP1	Thin metal clamp			
27	VCLAMP1	V groove clamp for diameter 0.8-5mm			
28	WFIX1	Wire Testing Fixture for diameter 0.8-3.5mm			
2	PPV3642	Precision polished vice, W36mm, D42mm			
30	140.AV.105	Flat anvil 60mm, high grade stainless steel, hardened			
31	140.AV.110	V-anvil 63mm, high grade stainless steel, hardened			





All dimensions in these drawings are approximate and in millimeters. Working heights and workpiece accommodation may vary based on the stages and accessories used.

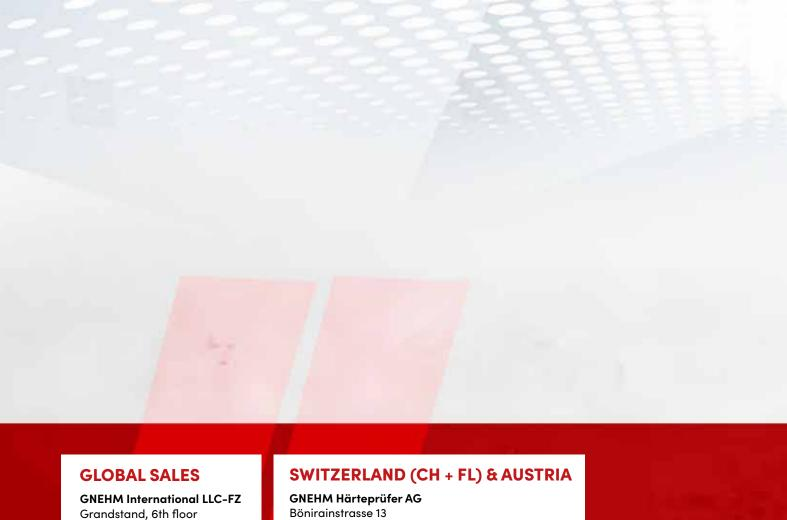
For more details, please contact our sales department.

Catalogue SV10 V1.4

Product specifications may evolve with new technologies and ongoing development.

We reserve the right to update or modify product specifications without prior notice. For the most current information, please contact our sales office.





Grandstand, 6th floor Meydan Road, Nad Al Sheba Dubai | UAE

+971 50 491 2588 info@gnehm-testing.com www.gnehm-testing.com Bönirainstrasse 13 8800 Thalwil Schweiz

+41 (0) 44 725 43 42 admin@gnehm-haertepreufer.ch www.gnehm-testing.com

DEALER